

The Annual Quality Assurance Report (AQAR) of the IQAC

VIDYA PRATISHTHAN'S INSTITUTE OF INFORMATION TECHNOLOGY, BARAMATI

Year 2014-15

(July 1, 2014 to June 30, 2015)

Table of Contents

Part A

1. Details of the Institution	03
2. IQAC Composition and Activities	07

PART B

Criterion:	Ι	09
Criterion:	II	10
Criterion:	III	
Criterion:	IV	
Criterion:	V	
Criterion:	VI	
Criterion:	VII	

Part – A AQAR for the year – 2014-15

1. Details of the Institution			
1.1 Name of the Institution	Vidya Pratishthan's Institute of Information Technology, Baramati		
1.2 Address Line 1	Vidyanagari, Baramati Dist. Pune		
Address Line 2			
City/Town	Baramati		
State	Maharashtra		
Pin Code	413133		
Institution e-mail address	Info@viitindia.org		
Contact Nos.	91-2112-239551, 239552		
Name of the Head of the Institution	on: Dr. Amol C. Goje		
Tel. No. with STD Code:	91-2112-239551, 239552		
Mobile:	9823082835		

Name of the IQAC Co-ordinator:

Mobile:

IQAC e-mail address:

Mr. Popat N. Mohite

9763931170

iqac@viitindia.org

MHCOGN19740

www.viitindia.org

OR

1.4 NAAC Executive Committee No. & Date:

1.3 NAAC Track ID (For ex. MHCOGN 18879)

(For Example EC/32/A&A/143 dated 3-5-2004. This EC no. is available in the right corner- bottom of your institution's Accreditation Certificate)

1.5 Website address:

Web-link of the AQAR:

http://www.viitindia.org/IQAC/AQAR2014-15.pdf

1.6 Accreditation Details

ſ	Sl. No.	. No. Cycle Grade CGPA		CCDA	Year of	Validity
	SI. INU.	Cycle	Ulaue	CUFA	Accreditation	Period
	1	1 st Cycle	"A" 3.01 2015		5 years	

1.7 Date of Establishment of IQAC:

17th August 2013

1.8 AQAR for the year



1.9 Details of the previous year's AQAR submitted to NAAC after the latest Assessment and Accreditation by NAAC

	NA
1.10 Institutional Status	
University	State Central Deemed Private NA
Affiliated College	Yes 🖌 No 🗌
Constituent College	Yes No NA
Autonomous college of UGC	Yes No NA
Regulatory Agency approved Insti	itution Yes 🖌 No 🗌 AICTE, New Delhi
(eg. AICTE, BCI, MCI, PCI, NCI)	
Type of Institution Co-education	on 🖌 Men 🗌 Women
Urban	Rural 🖌 Tribal
Financial Status Grant-in-	aid UGC 2(f) UGC 12B
Grant-in-aid	d + Self Financing Totally Self-financing \checkmark
1.11 Type of Faculty/Programme	
Arts Science	Commerce Law PEI (Phys Edu)
TEI (Edu) Engineering	g Health Science Management 🗸
Others (Specify)	
1.12 Name of the Affiliating University	ity (for the Colleges) Savitribai Phule Pune University, Pune
1.12 Name of the Affiliating University	(jor the Colleges) Savintbal Finite Fune University, Fune

5

1.13 Special status conferred by Central/ State Government-- UGC/CSIR/DST/DBT/ICMR etc

Autonomy by State/Central Govt. / Universi	ty]
University with Potential for Excellence		UGC-CPE
DST Star Scheme		UGC-CE
UGC-Special Assistance Programme		DST-FIST
UGC-Innovative PG programmes		Any other (<i>Specify</i>)
UGC-COP Programmes		

<u>2. IQAC Composition and Activities</u>

2.1 No. of Teachers 5
2.2 No. of Administrative/Technical staff
2.3 No. of students
2.4 No. of Management representatives
2.5 No. of Alumni
2.6 No. of any other stakeholder and 1
Community representatives 1
2.7 No. of Employers/ Industrialists
2.8 No. of other External Experts
2.9 Total No. of members 13
2.10 No. of IQAC meetings held 1
2.11 No. of meetings with various stakeholders: No. 16 Faculty 4
Non-Teaching Staff Students 2 Alumni 1 Others 10
2.12 Has IQAC received any funding from UGC during the year? Yes No 🖌
If yes, mention the amount —
2.13 Seminars and Conferences (only quality related)
(i) No. of Seminars/Conferences/ Workshops/Symposia organized by the IQAC
Total Nos. 4 International National 1 State Institution Level 3
Rural Development- Opportunities and Challenges, Research Methodology, Soft
(ii) Themes skills, Teaching Andragogy
2.14 Significant Activities and contributions made by IQAC
Refer- footprints.pdf <u>http://viitindia.org/Footprints2014-15.pdf</u> 7

2.15 Plan of Action by IQAC/Outcome-

The plan of action chalked out by the IQAC in the beginning of the year towards quality Enhancement and the outcome achieved by the end of the year *

Plan of Action	Achievements
1.Adminstrative and Academic audit	Audit team to be appointed
2. Employability Skill Enhancement	Training programmes are going on
3.Entrepreneurship Development Initiatives	Training Programmes going on
4. Industry Institute Interaction for Live Projects	Live projects are going on

* Attach the Academic Calendar of the year as Annexure.

2.15 Whether the AQAR was placed in statutory body	Yes 🖌 No [
Management 🖌 Syndicate	Any other body	
Provide the details of the action taken		

Planned activities of quality enhancement are under process.

Criterion – I

<u>1. Curricular Aspects</u>

1.1 Details about Academic Programmes

Level of the Programme	Number of existing Programmes	Number of programmes added during the year	Number of self-financing programmes	Number of value added / Career Oriented programmes
PhD	1	0	1	0
PG	2	0	2	0
UG	0	0	0	0
PG Diploma	0	0	0	0
Advanced Diploma	0	0	0	0
Diploma	0	0	0	0
Certificate	0	0	0	0
Others	0	0	0	0
Total	3	0	3	0
Interdisciplinary	0	0	0	0
Innovative	0	0	0	0

1.2 (i) Flexibility of the Curriculum: CBCS /Core/Elective option / Open options
(ii) Pattern of programmes:

	Pattern	Number of programmes	
	Semester	2	
	Trimester	0	
	Annual	0	
1.3 Feedback from stakeholders* (On all aspects)	Alumni 🗸 P	arents 🖌 Employers 🖌 Students	\checkmark
Mode of feedback :	Online ✓ Ma	nual Co-operating schools (for PE	I)

*Please provide an analysis of the feedback in the Annexure

- 1.4 Whether there is any revision/update of regulation or syllabi, if yes, mention their salient aspects. Savitribai Phule Pune University (earlier known as University of Pune) adopted CBCS pattern where students' evaluation is being done on Continuous Evaluation basis. Internal and External passing criteria has been changed from 40% to 30%, still overall passing criteria is of 40%. Also Skill Development subjects were introduced.
- 1.5 Any new Department/Centre introduced during the year. If yes, give details. There is no new department / centre introduced in the year of 2014-15.

Criterion – II

2. Teaching, Learning and Evaluation

2.1 Total No. of permanent faculty

Course	Total	Asst. Professors	Associate	Professors	Others
			Professors		
MCA	12	10	1	1	0
MBA	7	5	2	0	0
manent facu	lty with Ph.D.	05			

2.2 No. of permanent faculty with Ph.D.

2.3 No. of Faculty Positions Recruited (R) and Vacant (V) during the year

Course	Asst. Profe	ssors	Associate Professors		Professors		Others		Total	
	R	V	R	V	R	V	R	V	R	V
MCA	10	6	1	4	1	1			12	12
MBA	5	1	2	0	0	1	0	0	7	1

2.4 No. of Guest and Visiting faculty and Temporary faculty

15 0 0

2.5 Faculty participation in conferences and symposia:

No. of Faculty	International level	National level	State level
Attended	0	03	0
Presented papers	1	01	0
Resource Persons	0	04	0

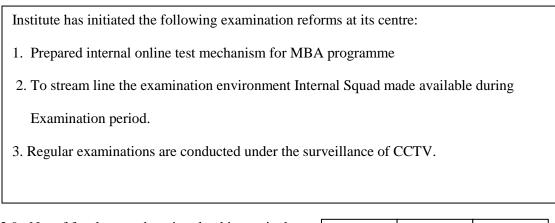
2.6 Innovative processes adopted by the institution in Teaching and Learning:

Case based learning, Role play, Poster competition and scrap book, Mock GD/PI, Movie club.

2.7 Total No. of actual teaching days during this academic year

186* excluding Sundays, Declared holidays, Exam etc.

2.8 Examination/ Evaluation Reforms initiated by the Institution (for example: Open Book Examination, Bar Coding, Double Valuation, Photocopy, Online Multiple Choice Questions)



 2.9 No. of faculty members involved in curriculum Restructuring/revision/syllabus development as member of Board of Study/Faculty/Curriculum Development workshop
 01
 12

2.10 Average percentage of attendance of students

2.11 Course/Programme wise distribution of pass percentage:

Title of the Programme	Total no. of students appeared	Division						
Tiogramme		Distinction %	I %	II %	III %	Pass %		
MCA	130	9.89	87.91	2.19	NA	70		
MBA	57	5.56	75.93	18.52	NA	94.74		

76%

2.12 How does IQAC Contribute/Monitor/Evaluate the Teaching & Learning processes:

IQAC was established on 1st August 2013.

- Internal online test mechanism for MBA programme
- Stream lined the examination environment through Internal Squad made available during Examination period. Recommended that regular examinations are conducted under the surveillance of CCTV.

03

2.13 Initiatives undertaken towards faculty development

Faculty / Staff Development Programmes	Number of faculty benefitted
Refresher courses	0
UGC – Faculty Improvement Programme	0
HRD programmes	20
Orientation programmes	0
Faculty exchange programme	0
Staff training conducted by the university	0
Staff training conducted by other institutions	0
Summer / Winter schools, Workshops, etc.	0
Others	0

2.14 Details of Administrative and Technical staff

Category	Number of Permanent Employees	Number of Vacant Positions	Number of permanent positions filled during the Year	Number of positions filled temporarily	
Administrative Staff	14	0	14	0	
Technical Staff	4	0	4	0	

Criterion – III

3. Research, Consultancy and Extension

3.1 Initiatives of the IQAC in Sensitizing/Promoting Research Climate in the institution

SPPU approved PhD Research Center, eITBM, Research Journal, Encouragement to faculty members for research publications.

3.2 Details regarding major projects

	Completed	Ongoing	Sanctioned	Submitted
Number	0	0	1	0
Outlay in Rs. Lakhs	0	0	900000	0

3.3 Details regarding minor projects

	Completed Ongoing		Sanctioned	Submitted
Number	0	6	0	0
Outlay in Rs. Lakhs	0	600000	0	0

3.4 Details on research publications

	International	National	Others
Peer Review Journals	1	1	0
Non-Peer Review Journals	1	0	0
e-Journals	1	1	0
Conference proceedings	5	4	0

3.5 Details on Impact factor of publications:

Range	1
-------	---

Average

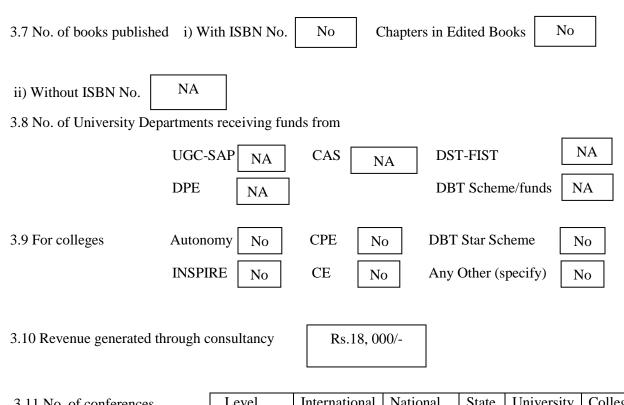
_

Nos. in SCOPUS

3.6 Research funds sanctioned and received from various funding agencies, industry and other organisations

h-index

		Name of the	Total grant	Received
Nature of the Project	Duration Year	funding	Sanctioned	
		Agency	(Rs.)	(Rs.)
Major projects	2014	Govt. of India	900000	600000
Minor Projects	2013-15	BCUD, SPPU	600000	480000
Interdisciplinary Projects	Nil	Nil	Nil	Nil
Industry sponsored	Nil	Nil	Nil	Nil
Projects sponsored by the	Nil	Nil	Nil	Nil
University/ College	1111	1111	1111	1411
Students research projects (other than compulsory by the University)	Nil	Nil	Nil	Nil
Any other(Specify)	Nil	Nil	Nil	Nil
Total	07 (no. of projects)	-	600000	480000



3.11 No. of conferences	Level	International	National	State	University	College
	Number	Nil	1	Nil	Nil	Nil
Organized by the Institution	Sponsoring	Nil	Savitribai	Nil	Nil	Nil
	agencies		Phule			
			Pune			
			University			

3.12 No. of faculty served as experts, chairpersons or resource persons 4							
3.13 No. of collaborations		International	Nil	National	Nil	Any other	3
3.14 No. of linkages created during this year 5							
3.15 Total budget for resea	rch for curre	ent year in lakl	hs :				
From Funding agency	Nil	Management	of Uni	versity/Coll	lege	Nil	
Total	Nil						

3.16 No. of patents received this year

Type of Patent		Number
National	Applied	Nil
Inational	Granted	Nil
International	Applied	Nil
memanonal	Granted	Nil
Commercialised	Applied	Nil
Commercialised	Granted	Nil

Nil

3.17 No. of research awards/ recognitions received by faculty and research fellows Of the institute in the year 14-15

Total	International	National	State	University	Dist	College
Nil	Nil	Nil	Nil	Nil	Nil	Nil

3.18 No. of faculty from the Institution who are Ph. D. Guides and students registered under them

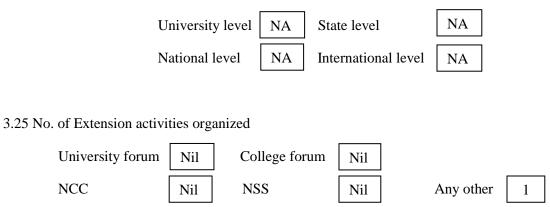
2	
8	Ì

3.19 No. of Ph.D. awarded by faculty from the Institution

3.20 No. of Research scholars receiving the Fellowships (Newly enrolled + existing ones)

JRF	Nil	SRF	Nil	Project Fellows	Nil	Any other	Nil
3.21 No. of students Participated in NSS events:							
	Ur	niversity leve	I NA	State lev	vel NA	A	
	Na	ational level	NA	International le	vel NA	A	
3.22 No. of students	s particij	pated in NCC	events	:			
	Ur	niversity leve	I NA	State level	1	NA	
	Na	ational level	NA	International le	evel 1	NA	
3.23 No. of Awards	s won in	NSS:					
	U	niversity leve	el NA	State level	Ν	JA	
	Ν	ational level	NA	International	level	NA	

3.24 No. of Awards won in NCC:



3.26 Major Activities during the year in the sphere of extension activities and Institutional Social Responsibility – Refer Footprints <u>http://viitindia.org/Footprints2014-15.pdf</u>

Criterion – IV

4. Infrastructure and Learning Resources

4.1 Details of increase in infrastructure facilities:

Facilities	Existing	Newly created	Source of Fund	Total
Campus area	23,836 (in sq. mts.)	Nil	Nil	23,836(in sq. mts.)
Class rooms	13	0	Nil	13
Laboratories	5	0	Nil	5
Seminar Halls	1	0	Nil	1
No. of important equipments purchased $(\geq 1-0 \text{ lakh})$ during the current year.	210	27	Self	237
Value of the equipment purchased during the year (Rs. in Lakhs)	9421525	392425	Self	9813950
Others	Nil	Nil	Nil	Nil

4.2 Computerization of administration and library

Computerization of administration and library are already exist

4.3 Library services:

	Existing		Newly	Newly added		Total	
	No.	Value	No.	Value	No.	Value	
Text Books	13135	3654623	469	172943	13604	3827566	
Reference Books	94	25062	00	00	94	25062	
e-Books	0	0	00	00	00	00	
Journals	152	383706	43	68500	195	452206	
e-Journals	7	1084721	0	0	7	1084721	
Digital Database	0	0	0	0	00	00	
CD & Video	936	0	0	0	00	00	
Others (specify)	0	0	0	0	00	00	

4.4 Technology up gradation (overall)

	Total Computers	Computer Labs	Internet	Browsing Centres	Compu ter Centres	Office	Depart -ments	Others
Existing	360	300 Computers	10 Mbps	5 Computer	-	10	-	45
Added	0	0	Nil	Nil	-	Nil	-	Nil
Total	360	300 Computers	10 Mbps	5 Computers	-	10	-	45

4.5 Computer, Internet access, training to teachers and students and any other programme for technology upgradation (Networking, e-Governance etc.)

0.251

5.24833

Nil

Big data seminar attended by 2 faculties organized by CSI Mumbai chapter at Mumbai

4.6 Amount spent on maintenance in lakhs:

i) ICT

ii) Campus Infrastructure and facilities

iii) Equipments

iv) Others

3.64109 Total: 9.14045

Criterion – V

5. Student Support and Progression

5.1 Contribution of IQAC in enhancing awareness about Student Support Services

Entrepreurship Development Cell Activities, Industry Experts Sessions, Training activities for placement, Contribution of Alumni in Guest Session & Placement, Industrial Visit,

5.2 Efforts made by the institution for tracking the progression

Continuous evaluation parameters are used, Participation in Curricular & Extracurricular activities, Placement Ratio, Employers Feedback during student's internship time to time.

5.3 (a) Total Number of students:

UG	PG	Ph. D.	Others
-	328	8	-

MCA	219 +	MBA	109 =	328
MOL	417	TADI 1	107 -	520

(b) No. of students outside the state


(c) No. of international students

	No	%	
Men	166	50.60	Women


No	%
162	49.39

Academ ic Year	Clas ctio Clas ned s Int		San ctio				(A) Boys						Tota l	(B) Girls					Actual
		ned Int ake	Year	Open	S C	S T	NT	OB C	SB C	Ope n	SC	S T	N T	OB C	Tot al	Intake Total A+B			
	1		2	3	4	5	6	7	8	3+8	9	10	1 1	1 2	13	9+1 3	A+B		
			First	12	1	0	2	3	0	18	4	0	0	0	0	4	22		
2013- 2014	MC A	120	Second	42	5	0	9	18	1	75	41	6	1	5	9	62	137		
			Third	27	2	0	5	9	0	43	12	1	0	0	2	15	58		
				81	8	0	16	30	1	136	57	7	1	5	11	81	217		
		120	First	0	0	0	0	0	0	0	0	0	0	0	0	0	0		
2014- 2015	MC A	120	Second	28	1	0	4	9	0	42	33	4	4	5	0	46	88		
		120	Third	41	3	0	7	17	1	69	41	7	1	5	8	62	131		
				69	4	0	11	26	1	111	74	11	5	1 0	8	108	219		

Academic						Sancti		(A) Boys							(E	B) Girl	s				Actual
Academic Year	Class	oned Intake	Year	Op en	SC	S T	N T	OB C	SB C	Total	Op en	SC	ST	N T	O B C	S B C	S Total B	Intake Total A+B			
	1		2	3	4	5	6	7	8	3+8	9	10	11	12	13		9+13	A+B			
2013-2014	MBA	60	First	14	8	0	8	4	0	34	15	2	0	3	6	0	26	60			
	MBA	60	Seco nd	16	3	0	8	10	2	39	15	3	0	1	3	0	22	61			
Total Admission				30	11	0	16	14	2	73	30	5	0	4	9	0	48	121			
2014-2015	MBA	60	First	7	2	0	9	4	1	23	17	3	0	6	3	0	29	52			
	MBA	60	Seco nd	15	7	0	6	4	0	32	14	3	0	3	5	0	25	57			
Total Admission				22	9	0	15	8	1	55	31	6	0	9	8	0	54	109			



5.4 Details of student support mechanism for coaching for competitive examinations (If any)



5.6 Details of student counselling and career guidance

Software is developed for Mentoring & Career guidance activities. Conducted mock Interview for students. C.V. writing skill workshop for effective CV writing conducted by internal faculty members. Every faculty counsel the students as per schedule.

No. of students benefitted

MCA –

Total Students - 138

Undertaking Signed by Students - 38

MBA –

Total Students - 53

Undertaking Signed by Students - 18

5.7 Details of campus placement

MCA

	Off Campus		
Number of Organizations Visited	Number of Students Participated	Number of Students Placed	Number of Students Placed
23	138	77	04

MBA

	Off Campus		
Number of Organizations Visited	Number of Students Participated	Number of Students Placed	Number of Students Placed
23	53	08	02

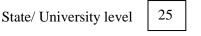
5.8 Details of gender sensitization programmes

International Women's day was celebrated in presence of Professional Chief Guest Mrs. Ashwini Shendge, Police Sub Inspector, on 9th March 2015. VIIT's ladies Faculties & Students participated in it.

5.9 Students Activities

5.9.1 No. of students participated in Sports, Games and other events

State/ University level National level International level Nil Nil Nil No. of students participated in cultural events



Nil International level Nil

Twenty five students participated in state level cultural competition organised by Environmental

National level

Forum of India (NGO) under Mrudgandha and students received 3rd rank.

5.9.2 No. of medals /awards won by students in Sports, Games and other events

Sports: State/ University level	Nil	National level	Nil	International level	Nil
Cultural: State/ University level	2	National level	Nil	International level	Nil

5.10 a. Scholarships and Financial Support (MCA)

	Number of students	Amount
Financial support from institution	81	4,03,461
Financial support from government (2014-2015)	74	46,79,923
Financial support from other sources		
Number of students who received International/ National recognitions		

b. Scholarships and Financial Support (MBA)

	Number of students	Amount
Financial support from institution	25	62500
Financial support from government (2014-2015)	49	3688055
Financial support from other sources		
Number of students who received International/ National recognitions		

5.11 Student organised / initiatives

Fairs	: State/ University level	1	National level	1	International level	Nil
Exhibi	tion: State/ University level	Nil	National level	Nil	International level	Nil
5.12	No. of social initiatives unde	ertaken by	the students	5		

1. VIIT students actively participated in CSR activity of kinder garden school admission. Total 50 students were found needy for this project to Imsofer Ferrero Ltd, based at Baramati

2. An oath for cleanliness was given to the students and faculties of VIIT by the Director Dr. A. C. Goje on 2nd October 2014. It was resolved that everyone pledges to keep his/her/their surrounding clean and healthy.

3. RUN FOR UNITY (EKTA DAUD) 31ST OCTOBER 2014

To celebrate the Birth Anniversary of Sardar Vallabhbhai Patel, the Run for Unity (Ekta Daud) was organized at our Campus. Students and staff members actively participated.

4. Under the central government scheme of Swachata Abhiyan VIIT's Faculties and Students actively participated on National Child Day,14 Nov.2014

5. In association with Vasundhara Vahini and Sharayu Toyota, VIIT organized 'Road Safety Campaign' awareness program for management students as well as staff members on 13 Jan 2015. Mr. Anil Pantoji, Asst. RTO, Baramati interacted with audience and provided guidelines, rules, regulation in regards to safety driving.

5.13 Major grievances of students (if any) redressed: Not Yet registered.

Criterion – VI

6. Governance, Leadership and Management

6.1 State the Vision and Mission of the institution

Vision: To be a center of academic excellence by creating high quality academic ambiance through state of the art , research, innovation, infrastructure, teaching and learning resources and imparting human values and work ethics for sustainable development of the society.

Mission: To bring information technology to the common man of rural India and ensure that IT is for quality management education, teaching-learning, research, out-reach services and to serve the society.

Core Values: Openness, Equity, Efficiency, Excellence, Quality

6.2 Does the Institution has a management Information System

We have an ERP system for academic and administrative purpose.

6.3 Quality improvement strategies adopted by the institution for each of the following:

6.3.1 Curriculum Development

Teaching faculties are contributing to the design of the syllabus.

6.3.2 Teaching and Learning

Continuous Evaluation criteria are formulated to accommodate the experiential learning process.

6.3.3 Examination and Evaluation

Internal Examinations in the form of Mock Online tests/Unit Tests, Assignments. Preliminary examinations are conducted.

6.3.4 Research and Development

Institute has full-fledged Ph.D. Research Centre. Teaching staff is encouraged to write research papers and pursue BCUD funded Research projects.

6.3.5 Initiatives taken by the institution to make the campus eco-friendly

Solar energy generation at the campus building ensures savings of generic electricity consumption.

Criterion – VII

7. Innovations and Best Practices

7.1 Innovations introduced during this academic year which have created a positive impact on the functioning of the institution. Give details.

During 2014-15, VIIT installed new RFID machine which recognizes retina rather than thump impression. This is being used for recording attendance of staff members.

7.2 Provide the Action Taken Report (ATR) based on the plan of action decided upon at the beginning of the year

Before start of academic year 2014-15, VIIT decided to conduct student driven activities namely Book review, CV writing, Business Plan, Poster competition, Group Discussion & Personal Interview. The said activities have been implemented with the support of faculty members. Refer: <u>http://viitindia.org/Footprints2014-15.pdf</u>

7.3 Give two Best Practices of the institution (please see the format in the NAAC Self-study Manuals)

1. Udyam:

Lecture series for Entrepreneurship Development was organized on Saturday, 21st February 2015. A session by Dr.Ashish Tawkaar was on "Neuro Linguistic Programming and its application for Entrepreneurship Development". It was well received by both faculty members and students.

2. Industry Exposure Programme:

As desired by Hon'ble Director, faculty members require Industry Exposure. It was planned to have such exposure through faculties getting deputed to work and understand Industry Expectations from 16 to 26 June 2015.

They prepared daily work reports specifying various tasks/projects/activities undertaken. Team members of Verification Squad observed the actual performance of those who were visiting industry under the program. The squad have visited "Cotton King Pvt. Ltd.". The officials of the company were satisfied with the faculties.

Refer: http://viitindia.org/Footprints2014-15.pdf

7.4 Contribution to environmental awareness / protection

As a part of environment protection, VIIT conducted Swachh Bharat Abhiyan (Campaign Clean India) on 2nd Oct. 2014. It was a national level campaign by the Government of India covering 4041 statutory towns to clean the streets, roads and infrastructure of the country. The campaign is India's biggest ever cleanliness drive. The institute conducted various competitions among students such as Essay, Elocution and Posters. In addition to this our students also participated in *"Mrudgandha"* programme organized by Environmental Forum of India, Baramati. Refer: <u>http://viitindia.org/Footprints2014-15.pdf</u>

7.5 Whether environmental audit was conducted? Yes

No

٧

7.6 Any other relevant information the institution wishes to add. (For example SWOT Analysis)

Strengths:

- NAAC 'A' accredited
- Fully Active IQAC Cell
- Research Centre

Weaknesses: Since VIIT is located in rural area, sometimes it becomes difficult to attract resource persons/experts from well-known industries/IITians

Opportunities: Being a first Community Radio Centre (Vasundhara Vahini – FM) in India and significant contribution in the field of social, economic, women empowerment in last decade. Therefore, our Vasundhara Vahini may play prominent role at National Level.

Threats: Majority of students seeking admissions to MCA/MBA are from rural area. These students are lagging in communication and soft skills.